

Informe del Probador de Estrategias

AdmiralMarkets-Demo (Build 3559)

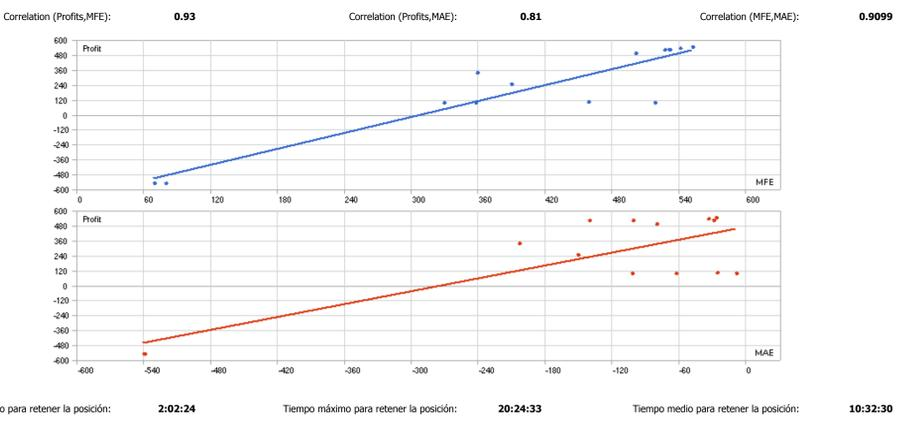
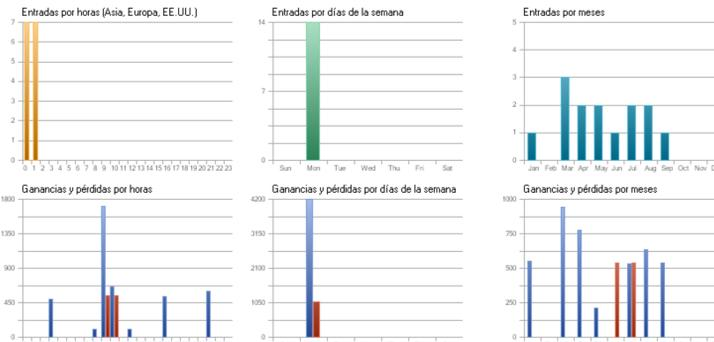
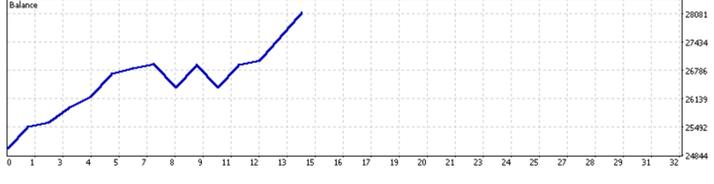
Configuración

Experto: **Baby One BB1**
 Símbolo: **EURUSD**
 Período: **Weekly (2022.01.01 - 2023.01.16)**
 Parámetros de entrada: **Inp_element_961155===== Risk Per Trade % ====
 Inp_element_980060=true
 Inp_element_962653=2.0
 Inp_element_875620===== Fixed Lot ====
 Inp_element_869616=false
 Inp_element_889504=0.10
 Inp_element_6116877===== TRADE ====
 Inp_element_6118035=0.1
 Inp_element_6106882=2
 Inp_element_6110776=57575
 Inp_element_6115363=Comment
 Inp_element_7400956===== Stochastic Signal ====
 Inp_element_7412347=true
 Inp_element_7388977=false
 Inp_element_7393349=false
 Inp_element_7394140=5
 Inp_element_7394136=3
 Inp_element_7398339=3
 Inp_element_7407110=0
 Inp_element_7334837===== MACD Signal ====
 Inp_element_7337882=true
 Inp_element_7337098=false
 Inp_element_7354706=false
 Inp_element_7339018=12
 Inp_element_7328338=26
 Inp_element_7328371=9
 Inp_element_7234228===== Moving Averages Signal ====
 Inp_element_7245532=true
 Inp_element_7246778=false
 Inp_element_7239204=false
 Inp_element_7233372=0
 Inp_element_7234249=14
 Inp_element_7235028=28
 Inp_element_7176611===== Engulfing Candle Signal ====
 Inp_element_7175371=false
 Inp_element_7186446=false
 Inp_element_7181091=false
 Inp_element_5465299===== Min Volumes Filter ====
 Inp_element_5478093=true
 Inp_element_5466501=500
 Inp_element_5424148===== Max Spread Filter ====
 Inp_element_5433150=false
 Inp_element_5419557=50
 Inp_element_5379977===== Max Trades Per Bar Filter ====
 Inp_element_5394913=true
 Inp_element_5379387=1
 Inp_element_5388185=1
 Inp_element_5373826=1
 Inp_element_5343185===== Max Trades Filter ====
 Inp_element_5353704=true
 Inp_element_5353969=1
 Inp_element_5333629=1
 Inp_element_5330247=1
 Inp_element_3835083===== Trailing Stop ====
 Inp_element_3839707=true
 Inp_element_3852941=500
 Inp_element_3836117=100
 Inp_element_3804119===== Break Even ====
 Inp_element_3828028=true
 Inp_element_3814239=300
 Inp_element_3801455=100
 Inp_element_3721723===== SL & TP Points ====
 Inp_element_3725106=true
 Inp_element_3730913=500
 Inp_element_3720226=500
 Inp_element_2895127===== Profit & Loss % ====
 Inp_element_2877829=true
 Inp_element_2867452=10.0
 Inp_element_2893804=10.0
 Inp_element_2896877=100.0
 Inp_element_2869546=100.0
 Inp_element_2881269=100.0
 Inp_element_2896655=100.0
 Inp_element_2825826===== Close Daily ====
 Inp_element_2823854=true
 Inp_element_2836529=21.00**

Empresa: **Admiral Markets Group AS**
 Divisa: **beneficio en pips**
 Depósito inicial: **25 000.00**
 Apalancamiento: **1:500**

Resultados

Calidad del historial: 100%	Ticks: 21707284	Símbolos: 1
Barras: 54	Reducción absoluta del balance: 0.00	Reducción absoluta de la equidad: 81.00
Beneficio Neto: 3 113.34	Reducción máxima del balance: 550.02 (2.04%)	Reducción máxima de la equidad: 1 041.96 (3.82%)
Beneficio Bruto: 4 194.42	Reducción relativa del balance: 2.04% (550.02)	Reducción relativa de la equidad: 3.82% (1 041.96)
Pérdidas Brutas: -1 081.08		
Factor de Beneficio: 3.88	Beneficio Esperado: 222.38	Nivel de margen: 12221.06%
Factor de Recuperación: 2.99	Ratio de Sharpe: 1.57	Z-Score: 1.34 (81.98%)
AHPR: 1.0085 (0.85%)	LR Correlation: 0.89	Resultado de OnTester: 0
GHPR: 1.0084 (0.84%)	LR Standard Error: 362.78	
Total de operaciones ejecutadas: 14	Posiciones cortas (% rentables): 13 (84.62%)	Posiciones largas (% rentables): 1 (100.00%)
Total de transacciones: 28	Posiciones rentables (% del total): 12 (85.71%)	Posiciones no rentables (% del total): 2 (14.29%)
	La transacción rentable: 551.10	La transacción no rentable: -541.08
	Promedio de transacción rentable: 349.54	Promedio de transacción no rentable: -540.54
	El número máximo de ganancias consecutivas (\$): 7 (1 936.42)	El número máximo de pérdidas consecutivas (\$): 1 (-541.08)
	El máximo de beneficio consecutivo (número de ganancias): 1 936.42 (7)	El máximo de pérdidas consecutivas (número de pérdidas): -541.08 (1)
	Promedio de ganancias consecutivas: 4	Promedio de pérdidas consecutivas: 1



Órdenes

Hora de apertura	Orden	Símbolo	Tipo	Volumen	Precio	S / L	T / P	Fecha/Hora	Estado	Comentario
2022.03.07 01:00:29	2	EURUSD	sell	1 / 1	0.00000			2022.03.07 01:00:29	filled	Comment
2022.03.07 03:02:53	3	EURUSD	buy	1 / 1	0.00000			2022.03.07 03:02:53	filled	tp 1.08613
2022.03.14 00:25:45	4	EURUSD	sell	1.02 / 1.02	0.00000			2022.03.14 00:25:45	filled	Comment
2022.03.14 08:30:13	5	EURUSD	buy	1.02 / 1.02	0.00000			2022.03.14 08:30:13	filled	sl 1.09232
2022.03.21 00:35:33	6	EURUSD	sell	1.02 / 1.02	0.00000			2022.03.21 00:35:33	filled	Comment
2022.03.21 21:00:06	7	EURUSD	buy	1.02 / 1.02	0.00000			2022.03.21 21:00:06	filled	Comment
2022.04.18 01:19:02	8	EURUSD	sell	1.04 / 1.04	0.00000			2022.04.18 01:19:02	filled	Comment
2022.04.18 21:00:02	9	EURUSD	buy	1.04 / 1.04	0.00000			2022.04.18 21:00:02	filled	Comment
2022.04.25 00:59:47	10	EURUSD	sell	1.05 / 1.05	0.00000			2022.04.25 00:59:47	filled	Comment
2022.04.25 09:13:39	11	EURUSD	buy	1.05 / 1.05	0.00000			2022.04.25 09:13:39	filled	tp 1.07556
2022.05.02 01:18:13	12	EURUSD	sell	1.07 / 1.07	0.00000			2022.05.02 01:18:13	filled	Comment
2022.05.02 09:54:52	13	EURUSD	buy	1.07 / 1.07	0.00000			2022.05.02 09:54:52	filled	sl 1.05339
2022.05.09 01:19:55	14	EURUSD	sell	1.07 / 1.07	0.00000			2022.05.09 01:19:55	filled	Comment
2022.05.09 10:39:56	15	EURUSD	buy	1.07 / 1.07	0.00000			2022.05.09 10:39:56	filled	sl 1.05285
2022.06.20 01:03:24	16	EURUSD	sell	1.08 / 1.08	0.00000			2022.06.20 01:03:24	filled	Comment
2022.06.20 09:07:30	17	EURUSD	buy	1.08 / 1.08	0.00000			2022.06.20 09:07:30	filled	sl 1.05322
2022.07.11 00:53:57	18	EURUSD	sell	1.06 / 1.06	0.00000			2022.07.11 00:53:57	filled	Comment
2022.07.11 09:52:17	19	EURUSD	buy	1.06 / 1.06	0.00000			2022.07.11 09:52:17	filled	tp 1.01312
2022.07.18 00:43:43	20	EURUSD	sell	1.08 / 1.08	0.00000			2022.07.18 00:43:43	filled	Comment
2022.07.18 10:08:36	21	EURUSD	buy	1.08 / 1.08	0.00000			2022.07.18 10:08:36	filled	sl 1.01326
2022.08.22 01:07:24	22	EURUSD	sell	1.06 / 1.06	0.00000			2022.08.22 01:07:24	filled	Comment
2022.08.22 16:50:19	23	EURUSD	buy	1.06 / 1.06	0.00000			2022.08.22 16:50:19	filled	tp 0.99837
2022.08.29 00:45:40	24	EURUSD	sell	1.08 / 1.08	0.00000			2022.08.29 00:45:40	filled	Comment
2022.08.29 12:14:26	25	EURUSD	buy	1.08 / 1.08	0.00000			2022.08.29 12:14:26	filled	sl 0.99525
2022.09.05 00:44:13	26	EURUSD	sell	1.08 / 1.08	0.00000			2022.09.05 00:44:13	filled	Comment
2022.09.05 09:02:39	27	EURUSD	buy	1.08 / 1.08	0.00000			2022.09.05 09:02:39	filled	tp 0.98794
2023.01.09 01:01:01	28	EURUSD	buy	1.1 / 1.1	0.00000			2023.01.09 01:01:01	filled	Comment
2023.01.09 10:15:38	29	EURUSD	sell	1.1 / 1.1	0.00000			2023.01.09 10:15:38	filled	tp 1.06961

Transacciones

Fecha/Hora	Transacción	Símbolo	Tipo	Dirección	Volumen	Precio	Orden	Comisión	Swap	Beneficio	Balance	Comentario
2022.01.01 00:00:00	1		balance						0.00	0.00	25 000.00	25 000.00
2022.03.07 01:00:29	2	EURUSD	sell	in	1	1.09113	2	0.00	0.00	0.00	25 000.00	Comment
2022.03.07 03:02:53	3	EURUSD	buy	out	1	1.08613	3	0.00	0.00	500.00	25 500.00	tp 1.08613
2022.03.14 00:25:45	4	EURUSD	sell	in	1.02	1.09332	4	0.00	0.00	0.00	25 500.00	Comment
2022.03.14 08:30:13	5	EURUSD	buy	out	1.02	1.09232	5	0.00	0.00	102.00	25 602.00	sl 1.09232
2022.03.21 00:35:33	6	EURUSD	sell	in	1.02	1.10504	6	0.00	0.00	0.00	25 602.00	Comment
2022.03.21 21:00:06	7	EURUSD	buy	out	1.02	1.10168	7	0.00	0.00	342.72	25 944.72	Comment
2022.04.18 01:19:02	8	EURUSD	sell	in	1.04	1.08077	8	0.00	0.00	0.00	25 944.72	Comment
2022.04.18 21:00:02	9	EURUSD	buy	out	1.04	1.07834	9	0.00	0.00	252.72	26 197.44	Comment
2022.04.25 00:59:47	10	EURUSD	sell	in	1.05	1.08056	10	0.00	0.00	0.00	26 197.44	Comment
2022.04.25 09:13:39	11	EURUSD	buy	out	1.05	1.07555	11	0.00	0.00	526.05	26 723.49	tp 1.07556
2022.05.02 01:18:13	12	EURUSD	sell	in	1.07	1.05439	12	0.00	0.00	0.00	26 723.49	Comment
2022.05.02 09:54:52	13	EURUSD	buy	out	1.07	1.05340	13	0.00	0.00	105.93	26 829.42	sl 1.05339
2022.05.09 01:19:55	14	EURUSD	sell	in	1.07	1.05385	14	0.00	0.00	0.00	26 829.42	Comment
2022.05.09 10:39:56	15	EURUSD	buy	out	1.07	1.05285	15	0.00	0.00	107.00	26 936.42	sl 1.05285
2022.06.20 01:03:24	16	EURUSD	sell	in	1.08	1.04822	16	0.00	0.00	0.00	26 936.42	Comment
2022.06.20 09:07:30	17	EURUSD	buy	out	1.08	1.05323	17	0.00	0.00	-541.08	26 395.34	sl 1.05322
2022.07.11 00:53:57	18	EURUSD	sell	in	1.06	1.01812	18	0.00	0.00	0.00	26 395.34	Comment
2022.07.11 09:52:17	19	EURUSD	buy	out	1.06	1.01311	19	0.00	0.00	531.06	26 926.40	tp 1.01312
2022.07.18 00:43:43	20	EURUSD	sell	in	1.08	1.00826	20	0.00	0.00	0.00	26 926.40	Comment
2022.07.18 10:08:36	21	EURUSD	buy	out	1.08	1.01326	21	0.00	0.00	-540.00	26 386.40	sl 1.01326
2022.08.22 01:07:24	22	EURUSD	sell	in	1.06	1.00337	22	0.00	0.00	0.00	26 386.40	Comment
2022.08.22 16:50:19	23	EURUSD	buy	out	1.06	0.99837	23	0.00	0.00	530.00	26 916.40	tp 0.99837
2022.08.29 00:45:40	24	EURUSD	sell	in	1.08	0.99625	24	0.00	0.00	0.00	26 916.40	Comment
2022.08.29 12:14:26	25	EURUSD	buy	out	1.08	0.99527	25	0.00	0.00	105.84	27 022.24	sl 0.99525
2022.09.05 00:44:13	26	EURUSD	sell	in	1.08	0.99294	26	0.00	0.00	0.00	27 022.24	Comment
2022.09.05 09:02:39	27	EURUSD	buy	out	1.08	0.98794	27	0.00	0.00	540.00	27 562.24	tp 0.98794
2023.01.09 01:01:01	28	EURUSD	buy	in	1.1	1.06461	28	0.00	0.00	0.00	27 562.24	Comment
2023.01.09 10:15:38	29	EURUSD	sell	out	1.1	1.06962	29	0.00	0.00	551.10	28 113.34	tp 1.06961
0.00										0.00	3 113.34	28 113.34